

THE BMW 2 SERIES GRAN TOURER AND ACTIVE TOURER.

BMW EFFICIENT**DYNAMICS.** LESS EMISSIONS. MORE DRIVING PLEASURE.





The BMW brand celebrated its 100th anniversary in 2016. Find out more at www.next100.bmw



DIGITAL DISCOVERY: THE NEW BMW BROCHURES APP.

More information, more driving pleasure: The new BMW brochures app offers you a brand new digital and interactive BMW experience. Download the BMW brochures app for your smartphone or tablet now and explore new perspectives of your BMW.

Depending on the terms of your mobile phone plan you might incur additional costs for accessing the internet.









THE BMW 2 SERIES GRAN TOURER AND ACTIVE TOURER.

THE MODELS SHOWN.

BMW 2 SERIES GRAN TOURER 220d xDRIVE WITH 04

SPORT LINE: BMW TwinPower Turbo 4-cylinder diesel engine, 140 kW (190 hp), 18" light alloy wheels Y-spoke style 484, exterior paint finish in Flamenco Red brilliant effect metallic, seats in leather 'Dakota' Black with perforations and contrast stitching in Red, interior trim finisher Aluminium, finely brushed lengthwise and highlight trim finisher Pearl Chrome.

BMW 2 SERIES ACTIVE TOURER 225i WITH LUXURY

LINE: BMW TwinPower Turbo 4-cylinder petrol engine, 170 kW (231 hp), 18" light alloy wheels V-spoke style 485, Platinum Silver metallic paint finish, seats in Leather 'Dakota' Canberra Beige with perforations, interior trim finisher in fine-wood trim Fineline Shore with inlays and accent trim finisher Pearl-Gloss Chrome.

BMW 2 SERIES ACTIVE TOURER 225xe iPERFORMANCE WITH LUXURY LINE: BMW TwinPower Turbo 3-cylinder petrol engine and electric motor with a system output of 165 kW (224 hp), 18" light alloy wheels V-spoke style 485, Glacier Silver metallic paint finish, seats in leather 'Dakota' Canberra Beige with perforations, Fineline Shore fine-wood interior trim with inlay and Pearl-Gloss Chrome accent line.

INNOVATION AND TECHNOLOGY.

- 24 BMW TWIN POWER TURBO ENGINES: At the heart of BMW EfficientDynamics.
- 26 BMW EFFICIENT DYNAMICS: Maximum driving pleasure, minimum fuel consumption.
- 28 BMW CONNECTED DRIVE: Digital services & driver assistance systems.
- 30 CHASSIS:

Innovative systems for more driving pleasure.

31 SAFETY:

State-of-the-art technology.

INDIVIDUALITY AND CHOICE.

- 34 EQUIPMENT: BMW models, BMW Active Tourer with eDrive, equipment highlights, wheels and tyres and Original BMW Accessories.
- 50 COLOURS: Exterior and interior colours.
- 54 **TECHNICAL DATA:** Vehicle weight, engine, transmission, driving performance, fuel consumption, wheels and technical drawings.
- 58 BMW SERVICES: BMW Service, BMW Financial Services and BMW Experience.

Further information on fuel consumption and CO₂ emissions can be found on pages 54 | 55 and 56 | 57 or consult your BMW partner

ROCK N' ROLL

Newcomer of the year. The BMW 2 Series Gran Tourer combines functionality and spaciousness with the classic BMW characteristics: driving pleasure and dynamics. In every moment and from every perspective, it makes a great impression, offering plenty of space and the greatest possible flexibility. Whether you're enjoying its athleticism or ferrying the band to the concert, with the BMW 2 Series Gran Tourer, going on tour always makes a hit.



BECAUSE FATHERS ARE MEN TOO.

Versatility shows its athletic side. With the BMW 2 Series Gran Tourer, BMW has proven just how good a spacious vehicle can look. The wedge-shaped body charges forward driven by the newest generation of BMW TwinPower Turbo engines. It is the first vehicle in its class to be equipped with the intelligent xDrive all-wheel drive, providing even more driving pleasure and improving safety. So it raises your pulse – when you want it to.









GROUP DYNAMICS.

In the BMW 2 Series Gran Tourer, there's no need for "either/or", but plenty of room for "as well". There's room for up to seven people in the light and airy interior under the optional Panorama glass roof. In the front row, the driver-oriented cockpit is wholly focussed on the driver's requirements. The second row of seats has room for up to three child seats, and the optionally available third row of seating has two fully equipped, comfortable seats. There's also maximum flexibility with large doors for comfortable entry, a rear seat that can be shifted laterally, and electrically collapsible rear seat backrests. Once you're behind the wheel, you'll see what you get out of this arrangement: the best of everything.



THE PERFECT COMPANION.

Beautifully compact on the outside, beautifully flexible on the inside. The BMW 2 Series Active Tourer shows how much fun functionality can be. Its powerful contours and dynamic lines combine everyday practicality with driving pleasure in a truly harmonious union. What's more, it combines intelligent flexibility with comfort and dynamics. And no matter what you get up to, it's incredibly fun to drive. Not only does it look like a BMW, it also drives like one.







LOOKS RIGHT, DRIVES RIGHT.

The BMW 2 Series Active Tourer has everything you expect

of a BMW. The low-set tailgate with the classic BMW L-shaped lights gives the vehicle's impulsion an athletically dynamic touch. The luxurious interior combines ergonomic comfort with a certain lightness that can be experienced by every occupant, every time.







ROOM FOR EVERYTHING. EXCEPT BOREDOM.

Enjoy its size. The elevated seating position makes getting in and out of the BMW 2 Series Active Tourer much more comfortable for passengers. The rear seat backrest and the front passenger backrest¹ can be folded down flat to create more space for bulky luggage. The capacious tailgate aperture and low loading sill help make loading up the boot easier than ever – the BMW 2 Series Active Tourer crams practicality into every detail.

¹ Optional folding front passenger backrest not available with sport seats and/or electrical seat adjustment.





WELCOME TO THE FAMILY.

Functional, flexible and fit. The BMW 2 Series Gran Tourer and BMW 2 Series Active Tourer, also available as a plug-in-hybrid, make the everyday exceptional. All models offer plenty of space while remaining fun to drive – whatever type of engine you opt for. Relish the sportiness typical of BMW, making every trip an adventure.







EXCELS, EVEN WHEN POWERED ELECTRICALLY.

Intelligent flexibility: The BMW 2 Series Active Tourer 225xe iPerformance for the first time combines BMW eDrive technology with a transverse front-mounted 3-cylinder petrol engine and front-wheel drive. The electric motor on the rear axle allows for electric all-wheel drive unique in this segment, and thus for optimum traction. The perfect synergy of the high-voltage lithium-ion battery and the intelligent energy management gives you up to 41 km on electrical drive alone, so you can enjoy short urban journeys, for example, without creating emissions. And with intelligent BMW 360° ELECTRIC charging solutions for the home you're ever-ready for your next adventure. Experience lasting excitement in the BMW 2 Series Active Tourer 225xe iPerformance.






INNOVATION AND TECHNOLOGY.

BMW TWIN POWER TURBO ENGINES: At the heart of BMW EfficientDynamics.
BMW EFFICIENT DYNAMICS: Maximum driving pleasure, minimum fuel consumption.
BMW CONNECTED DRIVE: Digital services & driver assistance systems.
CHASSIS: Innovative systems for more driving pleasure.
SAFETY: State-of-the-art technology.

BMW TwinPower Turbo engines. At the heart of BMW EfficientDynamics.

Thanks to BMW TwinPower Turbo technology, the innovative new generation of BMW petrol and diesel engines from the BMW EfficientDynamics engine range can deliver an agile performance and excellent responsiveness even at low engine speeds, all while being exceptionally fuel efficient and low in emissions. Increased efficiency and optimal dynamics guarantee noticeably more intense driving pleasure.



BMW TWIN POWER TURBO 3-CYLINDER PETROL ENGINE 218i.

The agile 3-cylinder engine powers this BMW 218i Active Tourer in 9.3 s from 0 to 100 km/h, peaking out at a top speed of 205 km/h. Even with such a remarkable performance, this very low-friction, highly efficient 3-cylinder engine is impressively frugal.



BMW 225i/225i xDrive Active Tourer.

- BMW TwinPower Turbo 4-cylinder petrol engi 170 kW (231 hp) and 350 Nm torque
- Acceleration 0–100 km/h: 6.6 s (xDrive: 6.3 s); top speed: 238 km/h (xDrive: 235 km/h)
- Fuel consumption combined: 5.8-6.0 l/100 k (xDrive: 6.4–6.5 l/100 km)
- CO₂ emissions combined: 135–139 g/km (xDrive: 148–152 g/km)

BMW 220i Active Tourer / Gran Tourer.

- BMW TwinPower Turbo 4-cylinder petrol engi 141 kW (192 hp) and 280 Nm torque
- Acceleration 0–100 km/h; 7.5 s / 7.7 s; top speed: 230 km/h / 223 km/h
- Combined fuel consumption: 5.9-6.1 l/100 kn 6.2–6.4 l/100 km
- CO₂ emissions combined: 137–142 g/km / 144

BMW 218i Active Tourer / Gran Tourer.

- BMW TwinPower Turbo 3-cylinder petrol engi 100 kW (136 hp) and 220 Nm torque
- Acceleration 0–100 km/h: 9.3 s / 9.5 s; top speed: 205 km/h / 205 km/h
- Fuel consumption combined: 5.1-5.3 l/100 km 5.1–5.4 l/100 km
- CO₂ emissions combined: 119–124 g/km / 119

BMW 216i Active Tourer / Gran Tourer.

- BMW TwinPower Turbo 3-cylinder petrol engir 75 kW (102 hp) and 180 Nm torque
- Acceleration 0-100 km/h: 11.4 s / 11.9 s;
- top speed: 188 km/h / 185 km/h - Combined fuel consumption: 5.4-5.6 l/100 kr
- 5.3–5.6 l/100 km
- CO₂ emissions combined: 123–128 g/km / 124

	BMW 220d/220d xDrive Active Tourer / Gran Tourer.
ine with ; :m	 BMW TwinPower Turbo 4-cylinder diesel engine with 140 kW (190 hp) and 400 Nm torque Acceleration 0–100 km/h: 7.6 s (xDrive: 7.3 s) / 7.9 s (xDrive: 7.6 s); top speed: 227 km/h (xDrive: 222 km/h) / 222 km/h (xDrive: 218 km/h) Combined fuel consumption: 4.4–4.5 l/100km (xDrive: 4.7–4.9 l/100km) / 4.5–4.7 l/100 km (220d xDrive: 4.9–5.1 l/100 km) CO₂ emissions combined: 115–119 g/km (xDrive: 124–129 g/km) / 119–124 g/km (xDrive: 128–133 g/km)
	BMW 218d/218d xDrive Active Tourer / Gran Tourer.
ine with m / 4–149 g/km	 BMW TwinPower Turbo 4-cylinder diesel engine with 110 kW (150 hp) and 330 Nm torque Acceleration 0–100 km/h: 8.9 s (xDrive: 8.6 s) / 9.3 s (xDrive: 8.9 s); top speed: 208 km/h (xDrive: 208 km/h) / 205 km/h (xDrive: 205 km/h) Combined fuel consumption: 4.1–4.3 l/100 km (xDrive: 4.7–4.9 l/100 km) / 4.3–4.5 l/100 km (xDrive: 4.9–5.1 l/100 km) CO₂ emissions combined: 109–114 g/km (xDrive: 124–129 g/km) / 114–119 g/km (xDrive: 128–133 g/km)
	BMW 216d Active Tourer / Gran Tourer.
ine with m / 9–125 g/km	 BMW TwinPower Turbo 3-cylinder diesel engine with 85 kW (116 hp) and 270 Nm torque Acceleration 0–100 km/h: 10.6 s / 11.1 s; top speed: 195 km/h / 192 km/h Combined fuel consumption: 3.8–3.9 l/100 km / 3.9–4.1 l/100 km CO₂ emissions combined: 99–104 g/km / 104–109 g/km
	BMW 225xe iPerformance.
ine with m / 4–129 g/km	 BMW TwinPower Turbo 3-cylinder petrol engine and electric motor with system output system of 165 kW (224 hp) and 385 Nm system torque Acceleration 0–100 km/h: 6.7 s; top speed 202 km/h; electr. top speed: 125 km/h Combined fuel consumption: 2.0–2.1 l/100 km CO₂ emissions combined: 46–49 g/km

Fuel consumption and CO_2 emissions are affected by the selected tyre sizes (respective higher figures refer to models with optional equipment tyres.) Further information on fuel consumption and CO_2 emissions can be found on pages 54–57.

The BMW 2 Series Gran Tourer. The BMW 2 Series Active Tourer -**Dynamic and efficient.**



www.bmw.com/efficientdynamics

OPTIMUM SHIFT INDICATOR

Perfectly timed gear shifts can significantly help save fuel, particularly in urban traffic and over long distances. Optimal gear changes, less fuel consumption - the engine's electronics system identifies the most efficient gear based on the driving situation and engine speed. An arrow lights up in the Info Display to show when it would be more efficient to shift into a higher or lower gear. The system also recognises quick acceleration, and will delay its recommendation accordingly until the engine speed is up. In manual shifting mode, drivers with Steptronic transmission also receive relevant shifting suggestions. Internal BMW comparative tests have shown that vehicles with the Optimum Shift Indicator achieve fuel savings of around four percent.

MORE POWER FROM LESS FUEL.

More power from 3 to 12 cylinders. Consume less, experience more the BMW TwinPower Turbo engines offer the greatest possible dynamic performance with the greatest possible efficiency thanks to the newest injection systems, variable output control and sophisticated turbocharger technology. Whether diesel or petrol, and no matter how many cylinders, the engines from the BMW EfficientDynamics engine family allow markedly more agile power delivery and outstanding responsiveness even at low rpms, while being fuel-efficient and low in emissions.

MORE DRIVING PLEASURE, LESS EMISSIONS.

Approximately 33% less CO₂ emissions since 2000: BMW EfficientDynamics is a technology package that includes not only the engine and drivetrain, but rather the whole vehicle concept, including intelligent energy management. Provided as standard in every BMW, a variety of innovative technologies contribute to continuously improving efficiency. Via engine efficiency measures, electrification, lightweight construction methods and optimised aerodynamics, BMW has managed to reduce the CO₂ emissions of its fleet by 33%.

MORE SPEED, LESS WEIGHT.

Lower weight with intelligent lightweight construction. Special consideration for every last detail - intelligent lightweight construction means that the optimal material is found and implemented for each part of the vehicle. With extremely light high-tech materials such as aluminium and carbon fibre, BMW EfficientLightweight is pursuing the goal of minimising vehicle weight. That leads to even more dynamic performance, increased stability and heightened vehicle safety and comfort.

MORE ENERGY, LESS PETROL.

100% driving pleasure with 0% local emissions: BMW eDrive technology makes this dream come true. Energy for electric driving is supplied by a high-voltage lithium-ion battery and maximised by numerous efficiency measures such as Brake Energy Regeneration. The completely new synchronous electric motor BMW has developed for BMW eDrive provides plentiful torque for acceleration, available all the way to the car's maximum speed, to combine sustainable mobility with outstanding agility and dynamic performance.

BMW EFFICIENT LIGHTWEIGHT

Intelligent lightweight construction at BMW means using the right material for the right parts of the vehicle. For every single component, the most suitable material is selected. This philosophy, also known as BMW EfficientLightweight, is now integral to BMW EfficientDynamics and applied to every BMW.

AUTOMATIC START/STOP FUNCTION

The Automatic Start/Stop function switches off the engine when the vehicle comes to a temporary standstill (e.g. at traffic lights or in a traffic jam) to further reduce overall fuel consumption. When the driver presses down on the clutch (manual transmission) or takes their foot off the brake (Steptronic transmission), the engine automatically starts up again in a fraction of a second.

BRAKE ENERGY REGENERATION

Brake Energy Regeneration uses the energy that is created when the driver eases off the accelerator or brakes. Thus, the alternator is used efficiently, and kinetic energy that until now went unused can now be turned into electric energy to charge the battery. Fuel consumption is reduced and performance increases.

BMW ConnectedDrive So connected, you're free.

www.bmw.com/connecteddrive

REGISTERS UP TO **360** DEGREES OF THE VEHICLE'S SURROUNDINGS.

Enjoy the greatest convenience and the highest level of safety with BMW ConnectedDrive. For driving, parking and visibility, the BMW ConnectedDrive driver assistance systems are there when you need them, reliably, in every situation. The most cutting-edge systems, such as radar, ultrasound and cameras, dependably register the vehicle's surroundings, forming the basis for intelligent driver assistance systems. Whether activated when desired, or as emergency assistance in the background - the assistance systems from BMW ConnectedDrive make every drive in your BMW safer and more convenient.

CONNECTED FOR OVER

Focused on the future – from the very beginning. By the 1970s, BMW had already made headway in connected mobility. Another milestone of the digital future was surpassed in 1999: vehicles with built-in SIM cards. Then came the first online services, Google Services and innovative driver assistance and display systems such as the BMW Head-Up Display. Throughout this process, the desires of the customer have always taken centre stage. As the first premium automobile manufacturer, BMW makes it possible to book and pay for services flexibly via the BMW ConnectedDrive Store, in the vehicle or on a computer at home. And with the introduction of BMW Connected and the Open Mobility Cloud, BMW is taking the next steps into the future of mobility.

SERVICES AND APPS IN THE BMW CONNECTED DRIVE STORE.

The ConnectedDrive Services equipment forms the basis for intelligent BMW ConnectedDrive functions, as well as for the integration of selected smartphone apps. This equipment also provides access to the BMW ConnectedDrive Store, in which services and apps can be ordered and extended easily, any time and anywhere to suit the user's individual requirements - for example with the Concierge Service or Online Entertainment, which turn every drive into a convenient and entertaining experience.



What would it be like if you were never late again? What if your BMW already knew your preferred destinations? How would you like reliable navigation, whether you're sitting in your vehicle or not? BMW Connected provides you with the information you want, when and where you want it. BMW Connected is a personal mobility assistant which facilitates your everyday mobility and aids you in reaching your destinations relaxed and on time. With the BMW Connected app, mobility-relevant information such as recommendations for optimal departure times are available at any time via smartphone or smartwatch and can be seamlessly transmitted to the car.

The BMW 2 Series Gran Tourer. The BMW 2 Series Active Tourer -Digitally connected for more infotainment and comfort.

DOOR-TO-DOOR NAVIGATION

Get to your appointments relaxed and on time: no problem thanks to the BMW Connected app Door-to-door navigation. Once at their destination, users can use their iPhone or a connected Apple watch to be guided from their parked car to their final destination on foot.^{1,2}

BMW HEAD-UP DISPLAY

The full-colour BMW Head-Up Display⁴ projects information relevant to the journey directly into the driver's field of vision, thereby allowing them to fully concentrate on driving. The display includes information such as the current speed, navigation directions, Speed Limit Info incl. no-overtaking indicator, along with telephone and entertainment lists.

he Internet option is only available in conjunction with ConnectedDrive Services Remote Services is required to use this feature. ³ Only available in conjunction with Steptronic transmission or Navigation Plus.

CONCIERGE SERVICE.

The Concierge Service¹ connects the driver to a BMW Call Centre agent at the push of a button. The agent can locate a particular restaurant, the nearest cash dispenser or an emergency pharmacy and send the address details directly to the BMW navigation system.

DRIVING ASSISTANT PLUS

The optional Driving Assistant Plus equipment option not only includes systems from the optional Driving Assistant equipment, which include the Lane Departure Warning, Person warning with light city braking function, the High-beam assistant and Speed Limit Info, but additionally includes Camera-based cruise control with Stop&Go function as well as the Traffic jam assistant.³

> ¹ The information in the Head-Up Display is not fully visible when wearing polarised sunglasses. The specific content displayed by the HUD is subject to selected equipment options

Chassis. A solid foundation for superior driving dynamics.



The intelligent xDrive all-wheel drive system adapts almost perfectly to even the most challenging road surface conditions, while providing outstanding traction at all times. xDrive and Dynamic Stability Control (DSC) provide excellent directional stability. xDrive distributes drive power - directed via DSC sensors - between the axles, intervening early in order to prevent oversteer or understeer from even developing, thereby ensuring outstanding directional stability. DSC thus has to intervene less in difficult road conditions. BMW xDrive effectively combines the advantages of a four-wheel drive - traction, directional stability and safety - with characteristic BMW agility for maximum of driving pleasure.

BMW Performance Control, a standard feature, distributes engine and braking power to the individual wheels so as to better manage curves. As the outer wheels have to move a longer distance than the inner wheels when turning, the BMW Performance Control intervenes by means of engine output and controlled braking: the outer wheels get more power while the inner wheels get less, maximising traction on each of the wheels. The vehicle practically leads itself through the bend, increasing driving dynamics and safety.

The optional **variable sport steering**¹ with Servotronic enables a direct and agile driving style with less physical effort when steering. It deploys different steering ratios depending on the steering wheel angle, regardless of the speed. This reduces the steering movement required when steering at particularly large angles, which in turn noticeably increases agility and improves handling when driving through sharp bends, tight curves and sudden swerves or when using an especially dynamic driving style. At the same time, it increases comfort when parking, turning and manoeuvring. For small steering angles, the system provides excellent directional stability and a very high degree of steering precision.

The optional **Dynamic Damper Control**¹ makes it possible to constantly adjust the damper characteristics to suit any given driving situation, increasing the vehicle's comfort or heightening its driving dynamics. In addition to the standard COMFORT setting which assures a smooth and comfortable ride, there is also a SPORT mode. This setting stiffens the damper for a more direct, athletic driving performance. Each mode is activated with the Driving Experience Control switch in the centre console.

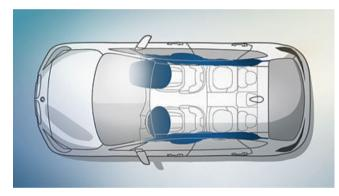
The Driving Experience Control lets the driver choose between the standard COMFORT mode, the ECO PRO mode, geared towards efficiency, and the SPORT mode, for an even more dynamic drive. The ECO PRO Mode adjusts the characteristics of the Steptronic transmission, if selected, as well as the heating/air conditioning settings to make your driving as fuel-efficient as possible.

A world first: The modern front wheel drive concept by BMW, which consolidates active driving expectations and steering convenience. The powered front axle has been engineered for the best possible driving dynamics and precision steering performance. The front wheel drive has a compact construction with the engines integrated at a 90° angle so that no space is taken from the ample interior.

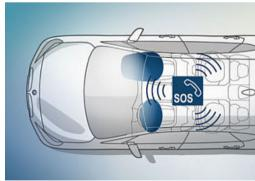
Safety. Unparalleled safety with the latest BMW technology.



Dynamic Stability Control (DSC) constantly assesses the vehicle's movements and optimises directional stability and traction.

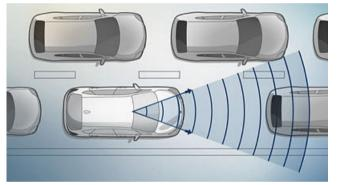


Airbags for the driver and front passenger, head airbags as well as side airbags integrated into the front seat backrests provide strategic protection.



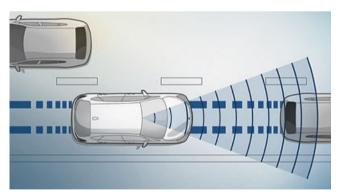
In emergency situations the **Intelligent emergency call*** The Approach control warning with light city braking system automatically establishes a connection to the nearest function³ actively supports the driver in avoiding rear-end rescue coordination centre via the BMW call centre - entirely collisions or limiting their severity. Active at speeds of up to independent of your own mobile phone. It transmits information 60 km/h, it preconditions the brakes for faster responsiveness regarding the vehicle's current location and the severity of the and even brakes automatically in the event of an emergency. accident. The Intelligent emergency call can also be triggered manually.

□ The **LED headlights with cornering lights** feature bright and efficient bi-LED light for low-beam and high-beam headlights. The LED cornering lights allow for adaptive light distribution with increased side illumination for urban driving.




□ The **Traffic jam assistant**² controls the speed of the car and distance from the vehicle ahead in dense traffic on motorways at speeds of up to 60 km/h and provides steering assistance.





- ² The Traffic jam assistant is part of the Driving Assistant Plus package. This system requires
- ³ The functionality of the Approach control warning may be limited in darkness and fog. * May not be available in all countries. Please consult your BMW partne
- Optional and standard equipment vary according to country.



INDIVIDUALITY AND CHOICE.

EQUIPMENT: BMW models, BMW Active Tourer with eDrive, equipment highlights, wheels and tyres as well as Original BMW Accessories.

COLOURS: Exterior and interior colour schemes.

TECHNICAL DATA: vehicle weight, engine, transmission, driving performance, consumption, wheels and technical drawings.

BMW SERVICES: BMW Service, BMW Financial Services and BMW Experience.







BASIC.





[01] The BMW 2 Series Active Tourer in the optional exterior colour Mediterranean Blue metallic with the optional 17" light alloy wheels V-spoke style 479 and the optional Chrome Line Exterior.

[02] Characteristic BMW interior design with a definite driver orientation and a modern aesthetic. Shown here with standard equipment including seats in cloth ,Grid' Anthracite and interior trim finishers Oxide Silver dark matt with highlight trim finisher Black high-gloss.





[03] The 218i Gran Tourer in the optional Imperial Blue brilliant effect paint finish with standard 16" light alloy wheels in V-spoke style 471 and the optional roof rails in Black.

[04] The seats in Anthracite Grid cloth lend the interior a sense of style and sophistication.



[05] 16" light alloy wheels V-spoke style 471, 7 J x 16, 205/60 R 16 tyres.

LUXURY LINE.

Luxury Line interior equipment features:

- Front door sill finishers in Aluminium with BMW designation¹
- Seats in leather 'Dakota' Black with exclusive perforations; other upholstery options are available
- Car key with Chrome detailing
- Interior trim finishers in fine-wood trim Fineline Stream with Pearl Chrome accents; other trim options are available
- Lighting package with LED technology and orange-white Ambient light
 Exclusive LED light strips in the door panels
- Instrument panel and centre console with contrast stitching
- (in colour of upholstery)
- Seat heating for driver and front passenger
- Sport leather steering wheel with multifunction buttons

Luxury Line exterior equipment features:

- BMW kidney grille with twelve exclusively designed slats with Chrome high-gloss fronts
- Front bumper with characteristic design elements in Chrome high-gloss
- 17" light alloy wheels Multi-spoke style 481; other wheels are available
- Luxury Line designation on the side of the vehicle²
- Side window frames and window recess finishers in Aluminium anodised, mirror base and mirror foot in Black matt
- rear bumper with characteristic design elements in Chrome high-gloss



[01] The light tones of the cockpit contrast with the optional dark interior fine-wood trim Fineline Shore, giving the interior a strikingly sophisticated look. The Sport leather steering wheel with multifunction buttons is a pleasure to hold.

[02] 17" light alloy wheels Multi-spoke style 481, 7.5 J x 17 with 205/55 R 17 tyres.

[03] The optional sport seats in leather 'Dakota' Canberra Beige with exclusive perforated leather upholstery, shown here, create a pleasant atmosphere in the interior (for other available leather colours see pages 52 | 53).

[04] 18" light alloy wheels Y-spoke style 484, 8 J x 18 with 225/45 R 18 tyres.





[05] The BMW 2 Series Active Tourer Luxury Line in optional Platinum Silver metallic paint finish with optional LED headlights with cornering lights, the optional roof rails in Aluminium satinised and with the optional 18" light alloy wheels V-spoke style 485.

[06] The BMW 2 Series Gran Tourer Luxury Line in optional Atlantic Grey metallic paint finish with optional 18" light alloy wheels V-spoke style 485 and optional roof rails in Aluminium satinised.

SPORT LINE.

Sport Line interior equipment:

- Front door sill finishers in Aluminium with BMW designation¹
- Sport seats for driver and front passenger in cloth 'Race' Anthracite with Red highlights alternatively with Grey highlights; other upholstery options are available
- Car key with Chrome detailing
- Interior trim finishers in Black high-gloss with Pearl Chrome accents; other trim finisher options are available
- Lighting package with LED technology and orange white Ambient light
- Exclusive LED light strips in the door panels
- Instrument panel and centre console with contrast stitching (in colour of upholstery)
- □ Seat heating for driver and front passenger
- Sport leather steering wheel including multifunction buttons

Sport Line exterior equipment:

- BMW kidney grille with ten exclusively designed vertical slats with front sides in Black high-gloss
- Front bumper with specific design elements in Black high-gloss
- 17" light alloy wheels Star-spoke style 379, other wheels available
- "Sport Line" lettering on the side²
- Mirror caps in body colour, alternatively in Black
- Rear bumper with specific design elements in Black high-gloss



[01] The 2-zone automatic air conditioning lets driver and front passenger set separate preferred temperatures. The driver can also enjoy a high-grip Sport leather steering emphasises this model's sporty nature. wheel with multifunction buttons (shown here with gearshift paddles) and cruise control

[02] 17" light alloy wheels Star-spoke style 379, 7.5 J x 17 with 205/55 R 17 tyres.

[03] The standard sport seats in Anthracite Race cloth with red contrast stitching

[04] "Sport Line" designation on the side of the vehicle.²





[05] The BMW 2 Series Active Tourer Sport Line in optional Flamenco Red metallic paint finish with optional BMW Individual High-gloss Shadow Line, optional roof rails in Black and optional LED headlights with cornering lights and optional 18" light alloy wheels Y-spoke style 484.

with braking function.

Standard equipment Optional equipment

[06] The BMW 2 Series Gran Tourer Sport Line in optional Mineral White metallic paint finish with optional roof rails in Black, the optional BMW Individual High-gloss Shadow Line as well as the optional 17" light alloy wheels Star-spoke style 379.

M SPORT PACKAGE.

M Sport package interior equipment:

- M door sill finishers¹ front, M driver footrest
- Sport seats for driver and front passenger in Cloth /Alcantara combination 'Micro Hexagon' Anthracite¹ in exclusive M look, alternatively
- □ Sport seats for driver and front passenger in Leather 'Dakota' Black with perforations and with Blue accent, other upholsteries available
- M Leather steering wheel with multifunction buttons
- BMW Individual headliner anthracite
- Dashboard and centre console with contrast stitching
- Interior trim finishers in Aluminium Hexagon, other trims available
- Shortened gear lever with M logo
- Lighting package with LED technology and orange white Ambient light
- Exclusive LED optical fibre in the door trim
- Car key with exclusive M logo

M Sport package exterior equipment:

- M Aerodynamics package with front apron, side skirts and rear apron with diffuser insert in Dark Shadow metallic
- BMW kidney grille with ten exclusively designed vertical slats with front sides in Black high-gloss
- 17" M light alloy wheels Double-spoke style 483 M, alternatively
- □ 18" M light alloy wheels Double-spoke style 486 M
- M Sport suspension, lowered¹, alternatively Standard running gear
- BMW Individual high-gloss Shadow Line
- M logo on the sides
- Exclusive paintwork in Estoril Blue metallic, other paintworks available

01 0 05 🗆



[01] The M leather steering wheel with multifunction buttons together with the interior trim finishers Aluminium Hexagon lend the interior a distinctly sporty look (shown here with gearshift paddles).

[02] BMW Individual headliner in Anthracite.

[03] The standard sport seats in cloth Hexagon/Alcantara emphasise the interior's dynamic appearance.



[04] 17" M light alloy wheels Double-spoke style 483 M, 7.5J x 17 with 205/55 R17 tyres.

[05] 18" M light alloy wheels Double-spoke style 486 M, 8J x 18 with 225/45 R18 tyres.





[06] The BMW 2 Series Active Tourer with the M Sport package with the optional Estoril Blue metallic paint finish, available exclusively for the M Sport package, as well as the optional roof rails in Black, the optional LED headlights with cornering lights and the optional 18" M light alloy wheels Double-spoke style 486 M.



Standard equipment Optional equipment

[07] The BMW 2 Series Gran Tourer with M Sport package in optional exclusive Estoril Blue metallic paint finish with optional roof rails in Black and optional 18" M light alloy wheels Double-spoke style 486 M.

THE BMW 2 SERIES ACTIVE TOURER PLUG-IN HYBRID.

IPERFORMANCE

The BMW 2 Series Active Tourer 225xe iPerformance is a plug-in hybrid combining a BMW TwinPower Turbo 3-cylinder petrol engine with 100 kW (136 hp) and a 65 kW (88 hp) electric motor for a total system output of 165 kW (224 hp). The standard electric xDrive provides optimum traction and reliable directional stability, 100% automatically. The intelligent energy management system coordinates the interaction of all BMW drive components. Depending on the battery's charging status and the drive mode selected, the electric motor can drive the vehicle by itself, or support the internal combustion engine. When coasting or braking it even transforms the vehicle's kinetic energy into electric energy that is fed back into the battery for electric drive. On electrical power alone the vehicle can achieve a range of up to 41 km¹ and an electric top speed of 125 km/h. Combined consumption amounts to 2.0-2.1 l/100 km². causing CO₂ emissions of 46–49 g/km². At home, the vehicle can be charged from a standard domestic power socket or even more conveniently from the BMW i Wallbox. On the road, this BMW can be charged at public charging stations.



The BMW 2 Series Active Tourer 225xe iPerformance in the Luxury Line, shown with the following optional equipment: exterior colour Glacier Silver metallic, roof rails Aluminium satinised, LED headlights with cornering light and 18" light alloy wheels V-spoke style 485.



¹ Range dependent on various factors. In particular: personal driving style, route characteristics, exterior temperature, heating/air conditioning, pre-conditioning. ² Consumption figures are affected by tyre dimensions and the optional equipment selected. Further information on fuel consumption and CO₂ emissions can be found on pages 54 I 55 or consult your BMW partner. ³ Not available with the 225xe iPerformance M Sport package.




BMW TwinPower Turbo 3-cylinder petrol engine





[01] The eDrive button allows the driver to choose between three electric drive modes: AUTO eDrive (standard), MAX eDrive or SAVE BATTERY.

[02] The special instrument cluster includes various displays [04] The BMW TwinPower Turbo 3-cylinder petrol that help the driver to deploy the electric drive as efficiently as possible. The eDrive designation in the instrument panel calls attention to the vehicle's highly efficient drive concept.







engine is notable for its agile power delivery, spontaneous responsiveness - even at low engine speeds - along with a stirring sound and high efficiency. In the plug-in hybrid, it proves itself to be a powerful drive unit in conjunction with the electric motor.





[05] Luggage compartment with a flat floor, beneath which the electric motor, including its power electronics, is stored. The rear seat backrest, which can be divided in a 40:20:40 split, ensures great flexibility.

[06] Special door sill finishers with blue detailing and the eDrive designation in the doors calls attention to the vehicle's highly efficient drive concept.3

EQUIPMENT HIGHLIGHTS.











[01] LED headlights with cornering lights feature bright daylight-spectrum light for low-beam and high-beam.

[02] BMW Individual High-gloss Shadow Line: side frame, window recess finishers, mirror base, mirror foot and exterior mirror frames in Black high-gloss.

[03] With the Chrome Line Exterior the windows are fully framed in Chrome.



[04] The LED daytime driving lights and position lights in the main headlights' light tubes create an unmistakable appearance (part of the LED headlights).

[05] Fog lights in the front apron, heated exterior mirrors and windscreen washer jets together provide better visibility and increase safety. These are standard equipment for all model variants.

[06] Panorama glass roof, electric, with slide and lift functions (front), roller sunblind, a wind deflector and comfort opening function via the remote control.





[07] The steering wheel heating quickly warms up the rim of the steering wheel at the push of a button – a comfort feature which is especially pleasant in winter.

style.2

[08] The Black Sport leather steering wheel with a thick rim and contoured thumb rests has an exceptionally pleasant, high-grip feel (shown here with optional multifunction buttons and gearshift paddles).³

Standard for BMW 2 Series Active Tourer 225i, 225i xDrive, 220d, 220d xDrive and 225xe iPerformance and standard for the BMW 2 Series Gran Tourer 220d and 220d xDrive. ² Not available for the 216i, 218i and 216d.

3 Standard for BMW 2 Series Active Tourer 220i, 225i, 225i xDrive, 220d, 220d xDrive and 225xe iPerformance and standard for BMW 2 Series Gran Tourer 220i, 220d and 220d xDrive.






[10] The M leather steering wheel features multifunction buttons, a steering wheel rim in leather 'Walknappa' Black and contoured thumb rests (shown here with optional gearshift paddles).

[11] Driving Experience Control enables the driver to choose between comfortable, particularly efficient, or especially sporty driving.

[12] The electric parking brake is conveniently activated via a button in the centre console. The absence of a brake lever provides more room for storage.

EQUIPMENT HIGHLIGHTS.





[01] Front and rear Park Distance Control (PDC) makes parking and manoeuvring in tight spaces much easier.

[02] Driving Assistant Plus offers warning and anti-collision functions, the camera-based Cruise Control and the Traffic iam assistant.1

[03] The full-colour BMW Head-Up Display projects all relevant information onto a screen positioned within the driver's field of vision.²

[04] The Parking assistant makes parallel parking easier. It does the steering while the driver remains in control of the accelerator and brake (part of the Park Distance Control, front and rear option).

[05] The Rear view camera shows the area behind the car on the Control Display. Interactive track lines and markings showing obstacles also assist the driver.

[06] Navigation Plus including BMW Head-Up Display, iDrive Touch Controller and built-in 8.8" LCD colour display. Optional RTTI equipment shown here.

[07] Convenience telephony with extended smartphone connectivity incl. microphone for passenger side. Two mobile phones and one audio player can be linked simultaneously via Bluetooth. Connection to the external aerial via a separate snap-in adapter.3

[08] Harman Kardon Surround Sound System with 360 W digital amplifier, 7 channels and 12 loudspeakers, including centre speaker.

09 🗆



11 🗆



12 🗆

[09] Passengers can place and use various objects on the folding tables at the rear. Their height can be adjusted.

[10] The passenger seat with foldable backrest typifies the well-thought-out concept's flexible usage of space.⁴

[11] The tailgate can be opened and closed simply by waving your foot below the rear bumper.⁵

⁴ Foldable backrest not available in conjunction with Sport seats and electric seat adjustment with memory function.
⁵ Only available in conjunction with Automatic tailgate operation and the Comfort access system. ⁶ Optionally available for the BMW 2 Series Active Toure

¹ Only available in conjunction with Steptronic transmission and Navigation or Navigation Plus.
 ² BMW Head-Up Display only available in conjunction with the optional equipment Navigation Plus. The information displayed is not fully visible when wearing polarised sunglasses. The exact content shown on the BMW Head-Up Display will depend on the equipment options chosen. Further optional equipment is required for content to be displayed.
 ³ Snap-in adapter with charging function and interface for USB playback available from BMW Original Accessories.





(only in the BMW 2 Series Gran Tourer).

[13] The adjustable rear seat allows even more versatile use of the luggage compartment. The seats can be adjusted to either increase leg room for the rear passengers or to maximise loading space in the luggage compartment, as required (standard for BMW 2 Series Gran Tourer).



[12] The third row of seats includes two individual fold-down [14] With the remote electric rear backrest release the rear seats facing the direction of travel. To facilitate entry, the second backrest can be folded down conveniently from the luggage row of seats can be folded down using the Easy Entry Function compartment (standard for the BMW 2 Series Gran Tourer. Not available for the 225xe).

> **[15]** The automatic tailgate operation electronically opens and closes the tailgate: simply press a button.

[16] The 40:20:40 split-folding rear seat bench makes loading even easier, and the vehicle even more versatile. The angle of the rear seat backrest can also be adjusted.⁶

WHEELS AND TYRES.

Standard equipment O Accessories

01 🗆 08 🗆 05 🗆 10 🗆 03 [08] 17" light alloy wheels Y-spoke style 480, 7.5J x 17 with [01] 18" light alloy wheels V-spoke style 485, 8J x 18, [04] 18" light alloy wheels Y-spoke style 484, 8 J x 18 [01] Bicycle / e-bike holder for the transport of up to three 225/45 R18 tyres. with 225/45 R 18 tyres. 205/55 R17 tyres. bikes (max. 60 kg), extension for third bike available. Securely mounts to the trailer tow hitch. Tilting function for easy access to the luggage compartment. [02] 17" light alloy wheels Double-spoke style 385, 7.5J x 17, [05] 17" light alloy wheels V-spoke style 479, 7.5J x 17, [09] 17" light alloy wheels Star-spoke style 478, 7.5 J x 17 [02] Luggage compartment mat to protect the luggage with 205/55 R17 tyres. 205/55 R17 tyres.3 with 205/55 R 17 tyres. compartment from dirt and moisture. With raised border and two textile pockets. Available in Anthracite, Anthracite/red and Anthracite/beige (shown with folding box and loading sill mat). [06] 16" light alloy wheels Double-spoke style 473, 7 J x 16 [10] 16" light alloy wheels Turbine style 472, 7 J x 16 [03] 16" light alloy wheels V-spoke style 471, 7J x 16 with 205/60 R16 tyres.2 with 205/60 R 16 tyres. with 205/60 R 16 tyres. [07] 18" light alloy wheels Double-spoke style 361 in bi-colour [11] 19" light alloy wheels turbine styling 487 in Bicolor Ferric Grey, gloss-lathed, 8J x 19 with 225/40 R19 tyres.³ Orbit Grey, gloss-lathed, 8J x 18 with 225/45 R18 tyres.⁴

Standard for the BMW 2 Series Active Tourer 225i, 225i xDrive.
 Standard for the BMW 2 Series Active Tourer 216i, 218i, 220i, 216d, 218d, 218d xDrive, 220d, 220d xDrive and for the BMW 2 Series Gran Tourer 216i, 218i, 216d, 218d and 218d xDrive.
 Standard for BMW 2 Series Gran Tourer 220i, 220d, 220d xDrive and BMW 2 Active Tourer 225xe iPerformance.

⁴ These wheel designs and more can be found under Original BMW Accessories at www.bmw.com/accessories

Optional and standard equipment vary according to country.

ORIGINAL BMW ACCESSORIES.













[03] BMW roof box 320 for up to five pairs of skis. Compatible with all BMW roof rack systems. With doublesided opening system and triple locking on each side.

[04] BMW child seats available in various models and colours (three BMW child seats can only be fitted in the second row of seating in the BMW 2 Series Gran Tourer). [05] Compact rear bike rack. For two bicycles or electric bicycles (each weighing no more than 30 kg). Can be easily and safely mounted on the trailer tow hitch, and safely folded up and stowed in the luggage compartment tray.

[06] Travel & Comfort System – iPad holder. Snapped into the basic carrier and securely holds any Apple iPad™.

[07] All-weather floor mats.

EXTERIOR COLOURS.



■ Non-metallic 668 Black



Metallic A83 Glacier Silver²






Metallic C10 Mediterranean Blue

□ Metallic A89 Imperial Blue brilliant effect









D Metallic C08 Platinum Silver

Metallic C09 Atlantic Grey

□ Metallic C06 Flamenco Red brilliant effect



□ Metallic B53 Sparkling Brown



Metallic 475 Black Sapphire²





Metallic A96 Mineral White²

M SPORT PACKAGE



□ Metallic B45 Estoril Blue³

INTERIOR COLOURS.



CLOTH	Available with		CLOTH/LEATHER COMBINATION	Available with		INTERIOR TRIMS	Available with	
	Basic	Cloth 'Grid! EGAT Anthracite ¹		M Sport package	Cloth/Alcantara combination 'Hexagon' HMAT Anthracite ³		Basic	4FS Oxi matt, wit accent li
	Sport Line	Cloth 'Race' ERL2 Anthracite, Red highlights ²					□ Basic □ Luxury Line □ Sport Line □ M Sport package	4LS Fin Aluminit Gloss Cl
	☐ Basic ☐ Sport Line	Race cloth ERL1 Anthracite with grey highlights ²					 □ Basic ■ Luxury Line □ Sport Line □ M Sport package 	4LR Fine wood tri Chrome
LEATHER	Available with			Available with			□ Basic □ Luxury Line ■ Sport Line □ M Sport package	4LU Hig with Pea accent li
	Basic	Dakota leather LCSW Black		□ Sport Line	Dakota leather PDL3 Black, perforated, with red highlights		Luxury Line Sport Line	4FZ Fine wood trin Chrome
	Basic	Dakota leather LCCY Canberra Beige		☐ M Sport package	Leather 'Dakota' PDN4 Black, perforations, Blue highlights ⁴		Luxury Line	4FY Fine fine-woo with Pea accent li
	□ Luxury Line □ Sport Line □ M Sport package	Dakota leather PDCY Canberra Beige, perforated, with grey highlights		□ Luxury Line □ Sport Line □ M Sport package	Dakota leather PDOA Oyster, perforated, with grey highlights		M Sport package	4WE Alu with Pea accent li
	■ Luxury Line □ Sport Line □ M Sport package	Dakota leather PDSW Black, perforated, with grey highlights		□ Luxury Line □ Sport Line □ M Sport package	Dakota leather PDD3 Saddle Brown, perforated, with grey highlights			

Please note that even normal long or short-term use can lead to unrecoverable upholstery damage. This can be caused in particular by non-colourfast clothing.

Standard equipment Optional equipment



S Oxide Silver dark, tt, with Black high-gloss ent line

S Fine Brushed minium with Pearl-ss Chrome accent line

R Fineline Stream fine-od trim with Pearl-Gloss rome accent line

J High Gloss Black h Pearl-Gloss Chrome ent line

Z Fineline Tide fine-od trim with Pearl-Gloss rome accent line

Y Fineline Shore e-wood trim with inlays, h Pearl-Gloss Chrome ent line

/E Aluminium Hexagon h Pearl-Gloss Chrome :ent line

INTERIOR COLOURS

Available with

- Basic Luxury Line Sport Line M Sport package
- □ Basic
 □ Luxury Line
 □ Sport Line
 □ M Sport package

Black

Canberra Beige

HEADLINER

Available with

BMW Individual headliner 775 Anthracite

Material

2 Series Active Tourer	216i	218i	220i	225i 225i xDrive	216d	218d 218d xDrive	220d 220d xDrive	225xe
Weight/volume								
Unladen weight EU ¹ kg	1415	1415 [1445]	1475 [1505]	[1505]	1440 [1470]	1450 [1485]	1480 [1505]	_
Unladen weight EU ¹ (xDrive) kg	_	_	_	[1585]	_	1540 [1560]	[1585]	[1735]
Max. permissible kg	1885	1890 [1920]	1940 [1970]	[1980]	1925 [1935]	1935 [1965]	1965 [1985]	-
Max. permissible weight (xDrive) kg	_	-	_	[2055]	_	2020 [2040]	[2050]	[2180]
Permitted load kg	525	525 [525]	525 [525]	[525]	525 [525]	525 [525]	525 [525]	-
Permitted load (xDrive) kg	_	-	-	[525]	-	525 [525]	[515]	[515]
Permitted trailer load, unbraked ² kg	695	695 [695]	730 [730]	[750]	705 [705]	725 [725]	735 [735]	-
Permitted trailer load, unbraked (xDrive) ² kg	-	-	-	[750]	-	750 [750]	[750]	-
Permitted trailer load, braked, max. 12% gradient / kg 8% gradient² kg	1100/1100	1300/1300 [1300/1300]	1500/1500 [1500/1500]	[1500/1500]	1300/1300 [1300/1300]	1300/1300 [1300/1300]	1500/1500 [1500/1500]	-
Permitted trailer load, braked, max. 12% gradient / kg 8% gradient (xDrive) ² kg	-	-	-	[1600/1600]	-	1600/1600 [1600/1600]	[1600/1600]	-
Luggage compartment capacity, seats unfolded/folded	468/1510	468/1510	468/1510	468/1510	468/1510	468/1510	468/1510	400/1350
Engine ^{3, 4}								
Cylinders/valves	3/4	3/4	4/4	4/4	3/4	4/4	4/4	3/4
Capacity cc	1499	1499	1998	1998	1496	1995	1995	1499
Max. output/engine speed kW (hp/rpm)	75 (102)/ 4100–6000	100 (136)/ 4400-6000	141 (192)/ 5000-6000	170 (231)/ 5000–6000	85 (116)/4000	110 (150)/4000	140 (190)/4000	100 (136)/4400
Max. torque/engine speed (Nm/rpm)	180/1250-3800	220/1400-4300	280/1350-4600	350/1250-4500	270/1750	330/1750-2750	400/1750	220/1250-4300
Power delivery								
Drive configuration	Front wheel	Front wheel	Front wheel	Front wheel/ four-wheel	Front wheel	Front wheel/ four-wheel	Front wheel/ four-wheel	Electric four-wheel
Standard transmission	6-speed manual	6-speed manual	6-speed manual	8-speed Steptronic	6-speed manual	6-speed manual	6-speed manual	_
Standard transmission (xDrive)	-	-	-	8-speed Steptronic	-	6-speed manual	8-speed Steptronic	6-speed Steptronic
Performance								
Top speed km/h	188	205 [205]	230 [228]	[238]	195 [195]	208 [210]	227 [224]	_
Top speed (xDrive) km/h	-			[235]		208 [210]	[222]	[202]
Electric top speed km/h	_	_	-	_	_	_	-	[125]
Acceleration 0–100 km/h s	11.4	9.3 [9.2]	7.5 [7.4]	[6.6]	10.6 [10.6]	8.9 [8.9]	7.6 [7.5]	-
Acceleration 0–100 (xDrive) km/h s	-	-	-	[6.3]	-	8.6 [8.8]	[7.3]	[6.7]
- 1 25								
Fuel consumption ^{3,5}		62.65	77.00		11 16	40 51	E 2 E 2	
Urban I/100 km	6.7-6.9	6.3-6.5 [6.3-6.5]	7.7-8.0 [7.0-7.2]	[7.3-7.5]	4.4-4.6 [4.4-4.7]	4.8-5.1 [4.7-4.9]	5.2-5.3 [4.8-5.0]	-
Urban (xDrive) I/100 km	-	-	-	[8.1-8.3]	-	5.8-6.0 [5.2-5.4]	[5.3-5.5]	-
Extra-urban I/100 km	4.6-4.9	4.5-4.6 [4.4-4.6]	4.8-5.0 [4.8-4.9]	[4.9-5.1]	3.4-3.6 [3.6-3.8]	3.7-3.9 [3.8-4.0]	3.9-4.1 [4.0-4.1]	-
Extra-urban (xDrive) I/100 km	-	-	-	[5.4-5.5]	-	4.1-4.3 [4.3-4.5]	[4.4-4.6]	-
Combined I/100 km	5.4-5.6	5.1–5.3 [5.1–5.3]	5.9-6.1 [5.6-5.8]	[5.8-6.0]	3.8-3.9 [3.9-4.1]	4.1-4.3 [4.1-4.3]	4.4-4.5 [4.3-4.4]	-
Combined (xDrive) I/100 km	-	-	-	[6.4-6.5]	-	4.7-4.9 [4.6-4.8]	[4.7-4.9]	[2.0-2.1]
Electricity consumption ⁶ kWh/100 km	-	-	-	-	-	-	-	[11.8-11.9]
Combined CO ₂ emissions g/km	123–128	119-124 [119-124]	137–142 [130–134]	[135–139]	99-104 [103-108]	109-114 [109-114]	115–119 [113–117]	-
Combined CO ₂ emissions (xDrive) g/km	-	-	-	[148–152]	-	124–129 [122–127]	[124-129]	[46-49]
Tank capacity approx.	51	51	51	51	51	51	51	36
Wheels/tyres								
Wheels/tyres Tyre dimensions	205/60 R16 V	205/60 R16 V	205/60 R16 V	205/55 R17 W	205/60 R16 V	205/60 R16 V	205/60 R16 V	205/55 R17 W

light alloy

light alloy

light alloy

light alloy light alloy

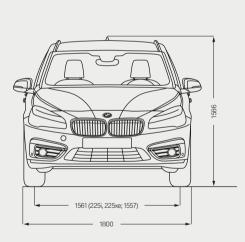
light alloy light alloy

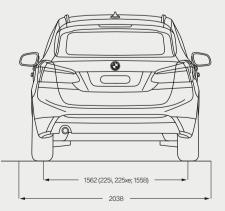
light alloy

2 Series Active Tourer		216i	218i	220i	225i 225i xDrive	216d	218d 218d xDrive	220d 220d xDrive	225xe
eDrive system output									
Peak performance/engine speed	kW (hp/rpm)	-	_	_	_	_	-	_	65 (88)/4000
System performance	kW (hp)	-	-	-	-	-	-	-	165 (224)
System torque	Nm	-	-	-	-	-	-	-	385
Capacity high-voltage battery									
Battery type/net battery capacity	kWh	-	-	-	-	-	-	-	Li-lon/5.7
Electric range (NEFZ) ⁶ / Max. combined total range ⁶	km	-	-	-	-	-	-	-	[39–41]/550
Charging time ⁷ (with standard wall socket/BMW i Wallbox Pure/Pro)	h	-	-	-	-	-	-	-	3.15/-/-

2 Series Active Tourer		216i	218i	220i	225i 225i xDrive	216d	218d 218d xDrive	220d 220d xDrive	225xe
eDrive system output				-					
Peak performance/engine speed	kW (hp/rpm)	_	_	_	-	-	_	-	65 (88)/4000
System performance	kW (hp)	-	-	-	-	-	-	-	165 (224)
System torque	Nm	-	-	-	-	-	-	-	385
Capacity high-voltage battery									
Battery type/net battery capacity	kWh	-	-	-	-	-	-	-	Li-lon/5.7
Electric range (NEFZ) ⁶ / Max. combined total range ⁶	km	-	-	-	-	-	_	-	[39–41]/550
Charging time ⁷ (with standard wall socket/BMW i Wallbox Pure/Pro)	h	_	-	-	-	-	_	-	3.15/-/-

¹ The figure quoted includes a 90% full tank, 68 kg for the driver and 7 kg for luggage. Unladen weight applies to vehicles with standard equipment. Optional equipment will increase this figure.
 ² The actual overall trailer weight may not exceed the max. permitted trailer load, while taking into account the max. permitted tow bar download.
 ³ BMW recommends the use of RON 95 super unleaded petrol. Unleaded fuels RON 91 and higher with a maximum ethanol percentage of 10% may also be used. Output and fuel consumption figures apply to 98 RON fuel.
 ⁴ All engines comply with the EU6 emissions standard. Fuel consumption figures are determined according to the ECE driving cycle, which consists of approximately one-third urban traffic and two-thirds extra-urban driving (based on the distance covered). CO₂ emissions are measured in addition to fuel consumption.



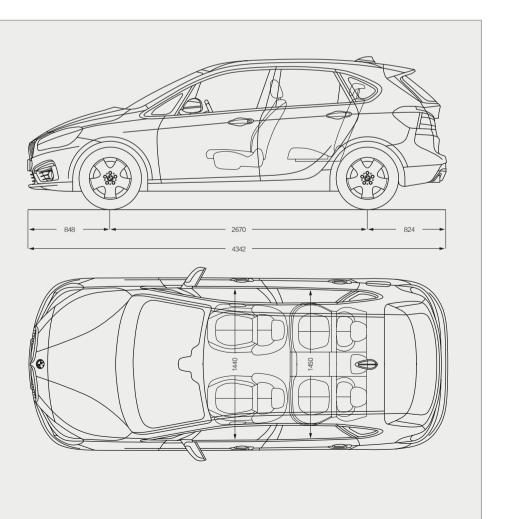


All dimensions in the technical drawings are given in millimetres.

⁵ Fuel consumption, CO₂ emissions and energy efficiency classifications are affected by the selected wheel and tyre sizes. Please consult your local BMW partner for more detailed information.
 ⁶ Range and electricity consumption are dependent on various factors, especially personal driving style, road conditions, exterior temperature, heating/air conditioning and cabin pre-conditioning.
 ⁷ Dependent on local electricity infrastructure. The recharging time is for charging the car to 100% of maximum constitution.

capacity.

Values in [] refer to vehicles with Steptronic transmission.

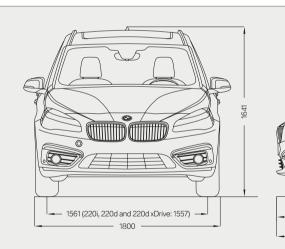


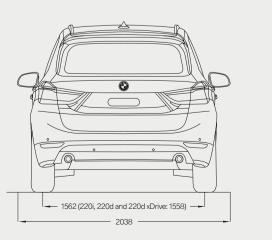
2 Series Gran Tourer		216i	218i	220i	216d	218d 218d xDrive	220d 220d xDrive
		3	3	5	3	й <u>й</u>	5 S
Weight/volume							
Unladen weight EU ¹	kg	1475	1470 [1500]	1530 [1570]	1495 [1505]	1525 [1555]	1550 [1570]
Unladen EU ¹ (xDrive)	kg	-	-	-	-	1605 [1615]	[1640]
Max. permissible	kg	2040	2040 [2065]	2100 [2130]	2070 [2090]	2090 [2120]	2120 [2140]
Max. permissible weight (xDrive)	kg	-	-	-	-	2175 [2195]	[2210]
Permitted load	kg	600	600 [600]	600 [600]	600 [600]	600 [600]	600 [600]
Permitted load/xDrive	kg	-	-	-	-	600 [600]	600 [600]
Permitted trailer load, unbraked ²	kg	730	735 [735]	750 [750]	745 [750]	750 [750]	750 [750]
Permitted trailer load, unbraked (xDrive) ² Permitted trailer load, braked,		-	- 1500/1500	1500/1500	- 1500/1500	750 [750]	750 [750]
max. 12% gradient / 8% gradient ²	kg	1100/1100	[1500/1500]	[1500/1500]	[1500/1500]	[1500/1500]	[1500/1500]
Permitted trailer load, braked, max. 12% gradient / 8% gradient (xDrive)²	kg	-	-	-	-	1600/1600 [1600/1600]	1600/1600 [1600/1600]
Luggage compartment capacity, seats unfolded/folded ³	T	645-805/1905	645-805/1905	645-805/1905	645-805/1905	645-805/1905	645-805/1905
Luggage compartment capacity, incl. 3. row of seats, seats unfolded/folded ³	I	560-720/1820	560-720/1820	560-720/1820	560-720/1820	560-720/1820	560-720/1820
Engine ^{4,5}							
Cylinders/valves		3/4	3/4	4/4	3/4	4/4	4/4
Capacity	CC	1499	1499	1998	1496	1995	1995
Max. output/engine speed	kW (hp/rpm)	75 (102)/4100-6000	100 (136)/4400-6000	141 (192)/ 5000-6000	85 (116)/4000	110 (150)/4000	140 (190)/4000
Max. torque/engine speed	(Nm/rpm)	180/1250-3800	220/1400-4300	280/1350-4600	270/1750	330/1750 [330/1750–2750]	400/1750-2500 [400/1750]
Power delivery							
-							
		Erontwhool	Frontwhool	Frontwhool	Frontwhool	Front whool/four whool	Front whool/four wh
Drive configuration Standard transmission		Front wheel	Front wheel	Front wheel	Front wheel	Front wheel/four-wheel	
Standard transmission		Front wheel 6-speed manual –	Front wheel 6-speed manual _	Front wheel 6-speed manual –	Front wheel 6-speed manual –	Front wheel/four-wheel 6-speed manual 6-speed manual	6-speed manual
Standard transmission Standard transmission (xDrive)						6-speed manual	6-speed manual
Standard transmission Standard transmission (xDrive) Performance		6-speed manual –	6-speed manual –	6-speed manual –	6-speed manual –	6-speed manual 6-speed manual	6-speed manual 8-speed Steptroni
Standard transmission Standard transmission (xDrive) Performance Top speed	km/h km/h	6-speed manual – 185	6-speed manual _ 	6-speed manual - 223 [221]	6-speed manual _ 192 [192]	6-speed manual 6-speed manual 205 [207]	6-speed manual 8-speed Steptroni 222 [220]
Standard transmission Standard transmission (xDrive) Performance Top speed Top speed (xDrive)	km/h	6-speed manual – 185 –	6-speed manual _ _ _ 205 [203] _	6-speed manual - 223 [221] -	6-speed manual _ 192 [192] _	6-speed manual 6-speed manual 205 [207] 205 [205]	6-speed manual 8-speed Steptroni 222 [220] [218]
Standard transmission Standard transmission (xDrive) Performance Top speed Top speed (xDrive) Acceleration 0–100 km/h		6-speed manual – 185	6-speed manual _ 	6-speed manual - 223 [221]	6-speed manual _ 192 [192]	6-speed manual 6-speed manual 205 [207]	6-speed manual 8-speed Steptron 222 [220]
Standard transmission Standard transmission (xDrive) Performance Top speed Top speed (xDrive) Acceleration 0–100 km/h Acceleration 0–100 (xDrive) km/h	km/h s	6-speed manual - 185 - 11.9	6-speed manual - 205 [203] - 9.5 [9.5]	6-speed manual - 223 [221] - 7.7 [7.6]	6-speed manual - 192 [192] - 11.1 [10.9]	6-speed manual 6-speed manual 205 [207] 205 [205] 9.3 [9.3]	6-speed manual 8-speed Steptron 222 [220] [218] 7.9 [7.8]
Standard transmission Standard transmission (xDrive) Performance Top speed Top speed (xDrive) Acceleration 0–100 km/h Acceleration 0–100 (xDrive) km/h Fuel consumption ⁶	km/h s	6-speed manual - 185 - 11.9	6-speed manual 	6-speed manual - 223 [221] - 7.7 [7.6] - 7.9–8.1	6-speed manual 	6-speed manual 6-speed manual 205 [207] 205 [205] 9.3 [9.3] 8.9 [9.1] 5.1–5.3	6-speed manual 8-speed Steptron 222 [220] [218] 7.9 [7.8] [7.6] 5.3-5.5
Standard transmission Standard transmission (xDrive) Performance Top speed Top speed (xDrive) Acceleration 0–100 km/h Acceleration 0–100 (xDrive) km/h Fuel consumption ⁶ Urban (5-seater)	km/h S S	6-speed manual - 185 - 11.9 -	6-speed manual - 205 [203] - 9.5 [9.5] - 6.3-6.6 [6.5-6.7] 6.5-6.7	6-speed manual - 223 [221] - 7.7 [7.6] - 7.9–8.1 [7.3–7.5] 8.0–8.1	6-speed manual 	6-speed manual 6-speed manual 205 [207] 205 [205] 9.3 [9.3] 8.9 [9.1] 5.1–5.3 [4.9–5.1] 5.1–5.3	6-speed manual 8-speed Steptron 222 [220] [218] 7.9 [7.8] [7.6] 5.3-5.5 [5.0-5.2] 5.3-5.5
Standard transmission Standard transmission (xDrive) Performance Top speed Top speed (xDrive) Acceleration 0–100 km/h Acceleration 0–100 (xDrive) km/h Fuel consumption ⁶ Urban (5-seater) Urban (7-seater)	km/h S S I/100 km	6-speed manual 	6-speed manual 	6-speed manual - 223 [221] - 7.7 [7.6] - 7.9–8.1 [7.3–7.5]	6-speed manual 	6-speed manual 6-speed manual 205 [207] 205 [205] 9.3 [9.3] 8.9 [9.1] 5.1 - 5.3 [4.9 - 5.1] 5.1 - 5.3 [4.9 - 5.1] 5.1 - 5.3 [4.9 - 5.1] 6.0 - 6.2	6-speed manual 8-speed Steptron 222 [220] [218] 7.9 [7.8] [7.6] 5.3–5.5 [5.0–5.2] 5.3–5.5 [5.1–5.3]
Standard transmission Standard transmission (xDrive) Performance Top speed Top speed (xDrive) Acceleration 0–100 km/h Acceleration 0–100 (xDrive) km/h Fuel consumption ⁶ Urban (5-seater) Urban (5-seater, xDrive)	km/h S S I/100 km I/100 km	6-speed manual 	6-speed manual 	6-speed manual - 223 [221] - 7.7 [7.6] - 7.9–8.1 [7.3–7.5] 8.0–8.1	6-speed manual 	6-speed manual 6-speed manual 205 [207] 205 [205] 9.3 [9.3] 8.9 [9.1] 5.1–5.3 [4.9–5.1] 5.1–5.3 [4.9–5.1] 5.1–5.3 [4.9–5.1] 6.0–6.2 [5.3–5.5] 6.2–6.4	6-speed manual 8-speed Steptron 222 [220] [218] 7.9 [7.8] [7.6] 5.3-5.5 [5.0-5.2] 5.3-5.5 [5.1-5.3] [5.5-5.7]
Standard transmission Standard transmission (xDrive) Performance Top speed Top speed (xDrive) Acceleration 0–100 km/h Acceleration 0–100 (xDrive) km/h Fuel consumption ⁶ Urban (5-seater) Urban (7-seater, xDrive) Urban (7-seater, xDrive)	km/h S S I/100 km I/100 km I/100 km	6-speed manual 	6-speed manual - 205 [203] - 9.5 [9.5] - 6.3-6.6 [6.5-6.7] 6.5-6.7 [6.6-6.8]	6-speed manual - 223 [221] - 7.7 [7.6] - 7.9–8.1 [7.3–7.5] 8.0–8.1	6-speed manual 	6-speed manual 6-speed manual 205 [207] 205 [205] 9.3 [9.3] 8.9 [9.1] 5.1 – 5.3 [4.9 – 5.1] 5.1 – 5.3 [4.9 – 5.1] 6.0 – 6.2 [5.3 – 5.5]	6-speed manual 8-speed Steptron 222 [220] [218] 7.9 [7.8] [7.6] 5.3–5.5 [5.0–5.2] 5.3–5.5 [5.1–5.3]
Standard transmission Standard transmission (xDrive) Performance Top speed Top speed (xDrive) Acceleration 0–100 km/h Acceleration 0–100 (xDrive) km/h Fuel consumption ⁶ Urban (5-seater) Urban (5-seater, xDrive) Urban (7-seater, xDrive) Extra-urban (5-seater)	km/h S S I/100 km I/100 km I/100 km I/100 km	6-speed manual 	6-speed manual 205 [203] - 9.5 [9.5]	6-speed manual	6-speed manual	6-speed manual 6-speed manual 205 [207] 205 [205] 9.3 [9.3] 8.9 [9.1] 5.1–5.3 [4.9–5.1] 5.1–5.3 [4.9–5.1] 6.0–6.2 [5.3–5.5] 6.2–6.4 [5.5–5.7]	6-speed manual 8-speed Steptron 222 [220] [218] 7.9 [7.8] [7.6] 5.3–5.5 [5.0–5.2] 5.3–5.5 [5.1–5.3] [5.5–5.7] [5.5–5.7] 4.1–4.3 [4.1–4.3]
Standard transmission Standard transmission (xDrive) Performance Top speed Top speed (xDrive) Acceleration 0–100 km/h Acceleration 0–100 (xDrive) km/h Fuel consumption ⁶ Urban (5-seater) Urban (5-seater, xDrive) Urban (7-seater, xDrive) Extra-urban (5-seater) Extra-urban (7-seater)	km/h S S //100 km //100 km //100 km //100 km	6-speed manual 	6-speed manual - 205 [203] - 9.5 [9.5] - 9.5 [9.5] - 6.3-6.6 [6.5-6.7] [6.6-6.8] - 4.4-4.7 [4.7-4.9] 4.6-4.8 [4.8-4.9]	6-speed manual - 223 [221] - 7.7 [7.6] - 7.9 – 8.1 [7.3 – 7.5] 8.0 – 8.1 [7.3 – 7.5] 8.0 – 8.1 [7.3 – 7.5] - - 5.2 – 5.4 [5.2 – 5.4] 5.2 – 5.4 [5.2 – 5.4]	6-speed manual	6-speed manual 6-speed manual 205 [207] 205 [205] 9.3 [9.3] 8.9 [9.1] 5.1 - 5.3 [4.9 - 5.1] 5.1 - 5.3 [4.9 - 5.1] 6.0 - 6.2 [5.3 - 5.5] 6.2 - 6.4 [5.5 - 5.7] 3.9 - 4.1 [4.0 - 4.2] 3.9 - 4.1 [4.1 - 4.2]	6-speed manual 8-speed Steptroni 222 [220] [218] 7.9 [7.8] [7.6] 5.3–5.5 [5.0–5.2] 5.3–5.5 [5.1–5.3] [5.5–5.7] [5.5–5.7] 4.1–4.3 [4.1–4.3] 4.1–4.3 [4.2–4.4]
Standard transmission Standard transmission (xDrive) Performance Top speed Top speed (xDrive) Acceleration 0–100 km/h Acceleration 0–100 (xDrive) km/h Fuel consumption ⁶ Urban (5-seater) Urban (5-seater, xDrive) Urban (7-seater, xDrive) Extra-urban (5-seater) Extra-urban (7-seater)	km/h S S I/100 km I/100 km I/100 km I/100 km	6-speed manual 	6-speed manual - 205 [203] - 9.5 [9.5] - 6.3-6.6 [6.5-6.7] 6.5-6.7 [6.6-6.8] - - 4.4-4.7 [4.7-4.9] 4.6-4.8	6-speed manual 223 [221] - 7.7 [7.6] - 7.7 [7.6] - 7.9-8.1 [7.3-7.5] 8.0-8.1 [7.3-7.5] 5.2-5.4 [5.2-5.4] 5.2-5.4	6-speed manual	6-speed manual 6-speed manual 205 [207] 205 [205] 9.3 [9.3] 8.9 [9.1] 5.1 - 5.3 [4.9 - 5.1] 5.1 - 5.3 [4.9 - 5.1] 6.0 - 6.2 [5.3 - 5.5] 6.2 - 6.4 [5.5 - 5.7] 3.9 - 4.1 [4.0 - 4.2] 3.9 - 4.1 [4.1 - 4.2] 4.2 - 4.4 [4.4 - 4.6]	6-speed manual 8-speed Steptron 222 [220] [218] 7.9 [7.8] [7.6] 5.3-5.5 [5.0-5.2] 5.3-5.5 [5.1-5.3] [5.5-5.7] [5.5-5.7] 4.1-4.3 [4.1-4.3] 4.1-4.3
Standard transmission Standard transmission (xDrive) Performance Top speed	km/h S S //100 km //100 km //100 km //100 km	6-speed manual 	6-speed manual - 205 [203] - 9.5 [9.5] - - 6.3-6.6 [6.5-6.7] 6.5-6.7 [6.6-6.8] - - 4.4-4.7 [4.7-4.9] 4.6-4.8 [4.8-4.9] - - -	6-speed manual - 223 [221] - 7.7 [7.6] - 7.9 - 8.1 [7.3 - 7.5] 8.0 - 8.1 [7.3 - 7.5] - - - 5.2 - 5.4 [5.2 - 5.4] 5.2 - 5.4] 5.2 - 5.4] - - - - - - - - - - - - -	6-speed manual	6-speed manual 6-speed manual 205 [207] 205 [205] 9.3 [9.3] 8.9 [9.1] 5.1 - 5.3 [4.9 - 5.1] 5.1 - 5.3 [4.9 - 5.1] 6.0 - 6.2 [5.3 - 5.5] 6.2 - 6.4 [5.5 - 5.7] 3.9 - 4.1 [4.0 - 4.2] 3.9 - 4.1 [4.1 - 4.2] 4.2 - 4.4 [4.4 - 4.6] 4.3 - 4.5 [4.5 - 4.7]	6-speed manual 8-speed Steptroni 222 [220] [218] 7.9 [7.8] [7.6] 5.3–5.5 [5.0–5.2] 5.3–5.5 [5.1–5.3] [5.5–5.7] [5.5–5.7] 4.1–4.3 [4.1–4.3] 4.1–4.3 [4.2–4.4] [4.5–4.7] [4.5–4.7]
Standard transmission Standard transmission (xDrive) Performance Top speed Top speed (xDrive) Acceleration 0–100 km/h Acceleration 0–100 (xDrive) km/h Fuel consumption ⁶ Urban (5-seater) Urban (5-seater, xDrive) Urban (7-seater, xDrive) Extra-urban (5-seater) Extra-urban (5-seater, xDrive) Extra-urban (5-seater, xDrive) Extra-urban (5-seater, xDrive)	km/h S S //100 km //100 km //100 km //100 km //100 km	6-speed manual 	6-speed manual - 205 [203] - 9.5 [9.5] - 9.5 [9.5] - 6.3 - 6.6 [6.5 - 6.7] 6.5 - 6.7 [6.6 - 6.8] - 4.4 - 4.7 [4.7 - 4.9] 4.6 - 4.8 [4.8 - 4.9] -	6-speed manual - 223 [221] - 7.7 [7.6] - 7.7 [7.6] - 7.9 – 8.1 [7.3 – 7.5] 8.0 – 8.1 [7.3 – 7.5] 8.0 – 8.1 [7.3 – 7.5] - - - 5.2 – 5.4 [5.2 – 5.4] 5.2 – 5.4 [5.2 – 5.4] 5.2 – 5.4 [5.2 – 5.4] 5.2 – 5.4 [5.2 – 5.4] 5.2 – 5.4 [5.2 – 5.4] - - - - - - - - - - - - -	6-speed manual	6-speed manual 6-speed manual 205 [207] 205 [205] 9.3 [9.3] 8.9 [9.1] 5.1–5.3 [4.9–5.1] 5.1–5.3 [4.9–5.1] 5.1–5.3 [4.9–5.1] 6.0–6.2 [5.3–5.5] 6.2–6.4 [5.5–5.7] 3.9–4.1 [4.0–4.2] 3.9–4.1 [4.1–4.2] 4.2–4.4 [4.4–4.6] 4.3–4.5 [4.3–4.5] [4.3–4.5]	6-speed manual 8-speed Steptroni 222 [220] [218] 7.9 [7.8] [7.6] 5.3-5.5 [5.0-5.2] 5.3-5.5 [5.1-5.3] [5.5-5.7] [5.5-5.7] 4.1-4.3 [4.1-4.3] 4.1-4.3 [4.2-4.4] [4.5-4.7] [4.5-4.7] [4.5-4.7]
Standard transmission Standard transmission (xDrive) Performance Top speed Top speed (xDrive) Acceleration 0–100 km/h Acceleration 0–100 (xDrive) km/h Fuel consumption ⁶ Urban (5-seater) Urban (7-seater, xDrive) Urban (7-seater, xDrive) Extra-urban (5-seater) Extra-urban (5-seater, xDrive) Extra-urban (5-seater, xDrive) Extra-urban (7-seater, xDrive) Extra-urban (7-seater, xDrive) Extra-urban (7-seater, xDrive) Extra-urban (7-seater, xDrive)	km/h S S //100 km //100 km //100 km //100 km //100 km //100 km	6-speed manual 	6-speed manual - 205 [203] - 9.5 [9.5] - 9.5 [9.5] - 6.3 - 6.6 [6.5 - 6.7] 6.5 - 6.7 [6.6 - 6.8] - - 4.4 - 4.7 [4.7 - 4.9] 4.6 - 4.8 [4.8 - 4.9] - 5.1 - 5.4	6-speed manual 223 [221] - 7.7 [7.6] - 7.7 [7.6] - 7.9 - 8.1 [7.3 - 7.5] 8.0 - 8.1 [7.3 - 7.5] 8.0 - 8.1 [7.3 - 7.5] 5.2 - 5.4 [5.2 - 5.4] 5.2 - 5.4 [5.2 - 5.4] 6.2 - 6.4	6-speed manual	6-speed manual 6-speed manual 205 [207] 205 [205] 9.3 [9.3] 8.9 [9.1] 5.1–5.3 [4.9–5.1] 5.1–5.3 [4.9–5.1] 5.1–5.3 [4.9–5.1] 6.0–6.2 [5.3–5.5] 6.2–6.4 [5.5–5.7] 3.9–4.1 [4.0–4.2] 3.9–4.1 [4.1–4.2] 4.2–4.4 [4.4–4.6] 4.3–4.5 [4.5–4.7] 4.3–4.5	6-speed manual 8-speed Steptron 222 [220] [218] 7.9 [7.8] [7.6] 5.3-5.5 [5.0-5.2] 5.3-5.5 [5.1-5.3] [5.5-5.7] [5.5-5.7] 4.1-4.3 [4.1-4.3] 4.1-4.3 [4.2-4.4] [4.5-4.7] [4.5-4.7]
Standard transmission Standard transmission (xDrive) Performance Top speed Top speed (xDrive) Acceleration 0–100 km/h Acceleration 0–100 (xDrive) km/h Fuel consumption ⁶ Urban (5-seater) Urban (5-seater) Urban (7-seater, xDrive) Extra-urban (5-seater) Extra-urban (5-seater, xDrive) Extra-urban (5-seater, xDrive)	km/h S S //100 km //100 km //100 km //100 km //100 km //100 km //100 km	6-speed manual - 185 - 11.9 - 6.5-6.8 6.7-6.9 - - 4.6-4.9 4.8-5.0 - - 5.3-5.6	6-speed manual - 205 [203] - 9.5 [9.5] - - 6.3-6.6 [6.5-6.7] 6.5-6.7 [6.6-6.8] - - 4.4-4.7 [4.7-4.9] 4.6-4.8 [4.8-4.9] - - 5.1-5.4 [5.3-5.5] 5.3-5.5	6-speed manual 223 [221] 7.7 [7.6]	6-speed manual	6-speed manual 6-speed manual 205 [207] 205 [205] 9.3 [9.3] 8.9 [9.1] 5.1-5.3 [4.9-5.1] 5.1-5.3 [4.9-5.1] 6.0-6.2 [5.3-5.5] 6.2-6.4 [5.5-5.7] 3.9-4.1 [4.0-4.2] 3.9-4.1 [4.1-4.2] 4.2-4.4 [4.4-4.6] 4.3-4.5 [4.3-4.5] [4.3-4.5] [4.3-4.5] [4.3-4.5]	6-speed manual 8-speed Steptron 222 [220] [218] 7.9 [7.8] [7.6] 5.3-5.5 [5.0-5.2] 5.3-5.5 [5.1-5.3] [5.5-5.7] (5.5-5.7] 4.1-4.3 [4.1-4.3] 4.1-4.3 [4.2-4.4] [4.5-4.7] [4.5-4.7] (4.5-4.7] (4.5-4.7

2 Series Gran Tourer		216i	218i	220i	216d	218d 218d xDrive	220d 220d xDrive		
Fuel consumption/emissions ⁶				· · · · · · · · · · · · · · · · · · ·					
CO ₂ emissions (5-seater)	g/km	124-129	119–125 [124–129]	144–149 [138–143]	104-109 [106-112]	114–119 [114–119]	119–124 [117–122]		
CO ₂ emissions (7-seater)	g/km	128-132	123–127 [127–130]	145–149 [139–143]	108–111 [109–114]	115–119 [115–119]	119–124 [119–124]		
CO ₂ emissions (5-seater, xDrive)	g/km	-	-	-	-	128–133 [124–129]	[128–133]		
CO ₂ emissions (7-seater, xDrive)	g/km	-	-	-	-	132–136 [128–133]	[129–134]		
Tank capacity approx.	I	51	51	51	51	51	51		
Wheels/tyres									
Tyre dimensions		205/60 R16 V	205/60 R16 V	205/55 R17 W	205/60 R16 V	205/60 R16 V	205/55 R17 W		
Wheel dimensions		7J x 16	7J x 16	7.5J x 17	7J x 16	7J x 16	7.5J x 17		
Material		light alloy	light alloy	light alloy	light alloy	light alloy	light alloy		

2 Series Gran Tourer		216i	218i	220i	216d	218d 218d xDrive	220d 220d xDrive		
Fuel consumption/emissions ⁶									
CO ₂ emissions (5-seater)	g/km	124-129	119–125 [124–129]	144–149 [138–143]	104-109 [106-112]	114–119 [114–119]	119–124 [117–122]		
CO ₂ emissions (7-seater)	g/km	128-132	123–127 [127–130]	145–149 [139–143]	108–111 [109–114]	115–119 [115–119]	119–124 [119–124]		
CO ₂ emissions (5-seater, xDrive)	g/km	-	-	-	-	128–133 [124–129]	[128–133]		
CO ₂ emissions (7-seater, xDrive)	g/km	-	-	-	-	132–136 [128–133]	[129–134]		
Tank capacity approx.	I	51	51	51	51	51	51		
Wheels/tyres									
Tyre dimensions		205/60 R16 V	205/60 R16 V	205/55 R17 W	205/60 R16 V	205/60 R16 V	205/55 R17 W		
Wheel dimensions		7J x 16	7J x 16	7.5J x 17	7J x 16	7J x 16	7.5J x 17		
Material		light alloy	light alloy	light alloy	light alloy	light alloy	light alloy		

¹ The figure quoted includes a 90% full tank, 68 kg for the driver and 7 kg for luggage. Unladen weight applies to vehicles with standard equipment. Optional equipment will increase this figure.
 ² The actual overall trailer weight may not exceed the max. permitted trailer load, while taking into account the max. permitted tow bar download.
 ³ In conjunction with the optional spare wheel, the luggage compartment volume is reduced by 40 litres.
 ⁴ BMW recommends the use of RON 95 super unleaded petrol. Unleaded fuels RON 91 and higher with a maximum ethanol percentage of 10% may also be used. Output and fuel consumption figures apply to 98 RON fuel.

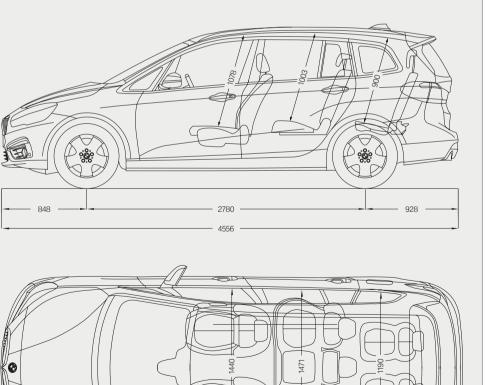




All dimensions in the technical drawings are given in millimetres.

⁵ All engines comply with the EU6 emissions standard. Fuel consumption is determined in accordance with the ECE driving cycle, which consists of approximately one-third urban traffic and two-thirds extra-urban driving (based on the distance covered). CO₂ emissions are measured in addition to fuel consumption.
⁶ Optional equipment may increase fuel consumption and CO₂ emissions. Please consult your local BMW partner for more detailed information.

Values in [] refer to vehicles with Steptronic transmission.



001

OD

WELL TAKEN CARE OF WITH BMW SERVICES:

When you buy a BMW, you can look forward to superb service and comprehensive customer care. For example, the **Condition Based Service** independently tracks both service fluid levels and the condition of parts subject to wear and then notifies you in the display when the vehicle requires servicing. So you only need to go to your BMW service partner when it's really necessary. When you do go, our

qualified BMW service specialists take care of your vehicle using the newest workshop technology and only original BMW parts. This service is available worldwide in more than 3,300 BMW service partner establishments in over 150 countries, to provide you with limitless driving pleasure.

BMW SERVICE.



BMW Service Packages*: Individual and stress-free, just for you, Individual, well-thought-out servicing solutions carefully tailored to you and your vehicle. With one-off, predictable costs, BMW Service Packages give you complete peace of mind, so you can enjoy owning a BMW to the verv fullest. Whether it's fresh from the showroom or already well-travelled – there's a BMW Service Package for every phase of your vehicle's life. All bringing you maximum quality, expertise and value retention, always at reasonable, transparent rates. And always carefully tailored to you and your BMW. Find out just how stress-free truly individual service can be! www.bmw.com/serviceinclusive



BMW Mobile Service*: This service is BMW TeleServices*: With Condition there for you day and night. As soon as you call, we spring into action, and take care of everything that may need doing after an accident or breakdown, with specially trained technicians working country-specific mobility packages for breakdowns, and insurance that covers a service appointment as and when you in the event of an accident or theft. So if anything untoward does happen, simply call up the BMW accident hotline optional Intelligent Emergency Call or and we'll go to work. We'll take care of calling the emergency services, a tow truck, a replacement car, notifying your insurance company and much more. For further information please visit www.bmw.com



Based Service, vou'll be automatically reminded of your next necessary service appointment on the vehicle screen. Provided vou've consented, key vehicle data will be relayed to BMW automatically on site or via telephone – to get your car for analysis. Your assigned BMW service back on the road. We offer comprehensive, partner will access the information and contact you free of charge to make necessary. To access BMW Teleservices. the vehicle must be equipped with the ConnectedDrive Services. The service can be deactivated at any time you so desire, and you can change your service partner in the iDrive menu or ConnectedDrive portal. Find out more at www.bmw.com/teleservices

BMW FINANCIAL SERVICE.



BMW Financial Services*: Mobility solutions to meed your needs, BMW Financial Services provides you with attractive leasing, finance and insurance options. To find out more, see the price list or go to **www.bmwfs.com**. Your BMW partner will also be glad to draw up an individual offer for you in person.

THE BMW EXPERIENCE.



BMW TV*: www.bmw.tv enables you to experience the BMW brand in all its diversity. Features, portraits and background reports provide you with information on automobiles, innovations, sports and lifestyle topics.



BMW Driving Experience: The better you control your BMW, the more enjoyment you will derive from driving it. Use our training courses to learn for yourself what it means to reach a car's physical limits on various types of surfaces, and what you have to do to control your vehicle even in extreme situations. For further information please visit www.bmwdrivingexperience.com



BMW Welt: Picking up a car at BMW Welt has always ranked among the best moments for any driver. Turn this moment into one whole unforgettable day: experience the handover of your new BMW as just one part of a programme of activities perfectly tailored to your interests. At BMW Welt, the BMW Group plant, the BMW Museum, the BMW Group headquarters and the BMW Group Classic all combine to provide you with a great experience of an exciting history, a breathtaking present - and spectacular visions for the future. Find out more at www.bmw-welt.com/en



BMW Magazine: In BMW Magazine, experience the newest BMW models in front of stunning backdrops. Discover new design trends, travel destinations and the richness of modern life. Encounter people with visionary ideas who are changing the world. Find out more at www.bmw.com/magazine

* May not be available in all countries. Please consult your BMW partner





SHAPING THE FUTURE-**RESPONSIBLY.**

In 2016, the BMW Group was once more listed in the Dow Jones Sustainability Index as the most sustainable automotive company worldwide. This makes BMW Group the only company in the automotive industry to be listed without interruption since the index was established. The development of efficient vehicle concepts and environmentally friendly production processes, including recycling, is an integral part of our philosophy. BMW EfficientDynamics and electric vehicles have enabled us to cut CO₂ emissions from our European new-vehicle fleet by more than 41% since 1995. We have also reduced the amount of resources used in production, such as water and energy, by 33% between 2006 and 2016, with a reduction to 45% of previous levels aimed at for 2020. In terms of other resources (such as volatile organic compounds, process wastewater and waste) our 45% target was met in 2014, and we will continue to work on further improvement. Production at our engine plant in Steyr has been waste-water free since 2007. And of course, at the end of its service life, every one of our vehicles can be easily and economically recycled. To return your end-of-life vehicle, please contact your BMW partner. For more information on this issue please visit our website.

www.bmw.com/EfficientDynamics www.bmwgroup.com/responsibility www.bmw.com/recvcling



Sheer Driving Pleasure







X

The models illustrated in this brochure show the equipment and configuration options (standard and optional) for vehicles produced by BNW AG for the German market. Alterations in standard and optional equipment and the configurations available for the different models, as described in this brochure, may occur after 22.03.2017, the date when this brochure went to press, or according to the specific requirements of other markets. Your local BMW Partner is available to provide further details. Subject to alteration in design and equipment.

© BMW AG, Munich/Germany. Not to be reproduced wholly or in part without written permission of BMW AG, Munich.

4 11 002 063 201 2017 BM. Printed in Germany 2017.